

Customer Support


To reach customer support for individual subscribers or users at an institution, please contact:

Email

customerser vice @uptodate.com

Phone

1.800.998.6374 or +1.781.392.2000 Monday through Friday, 7a.m. – 9p.m. (Eastern time)



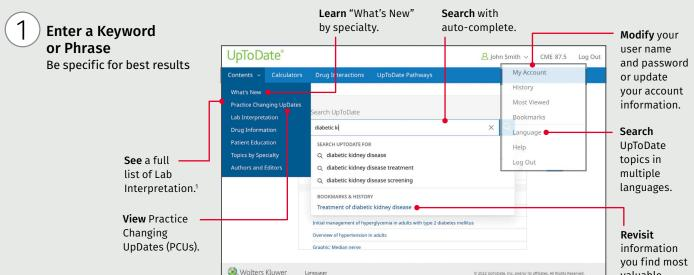
UpToDate® Quick Reference Guide

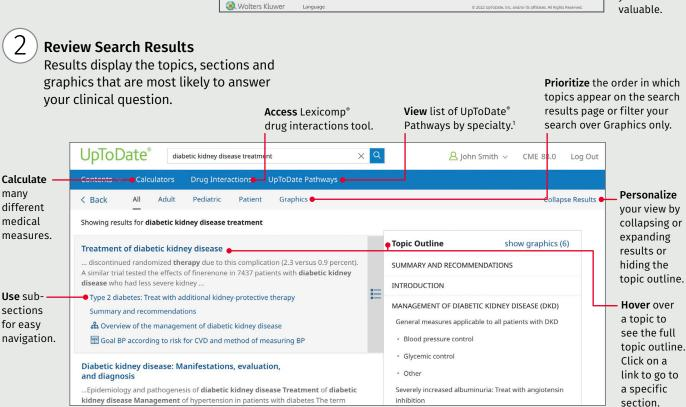
Get clinical answers at the point of care with evidence-based clinical decision support



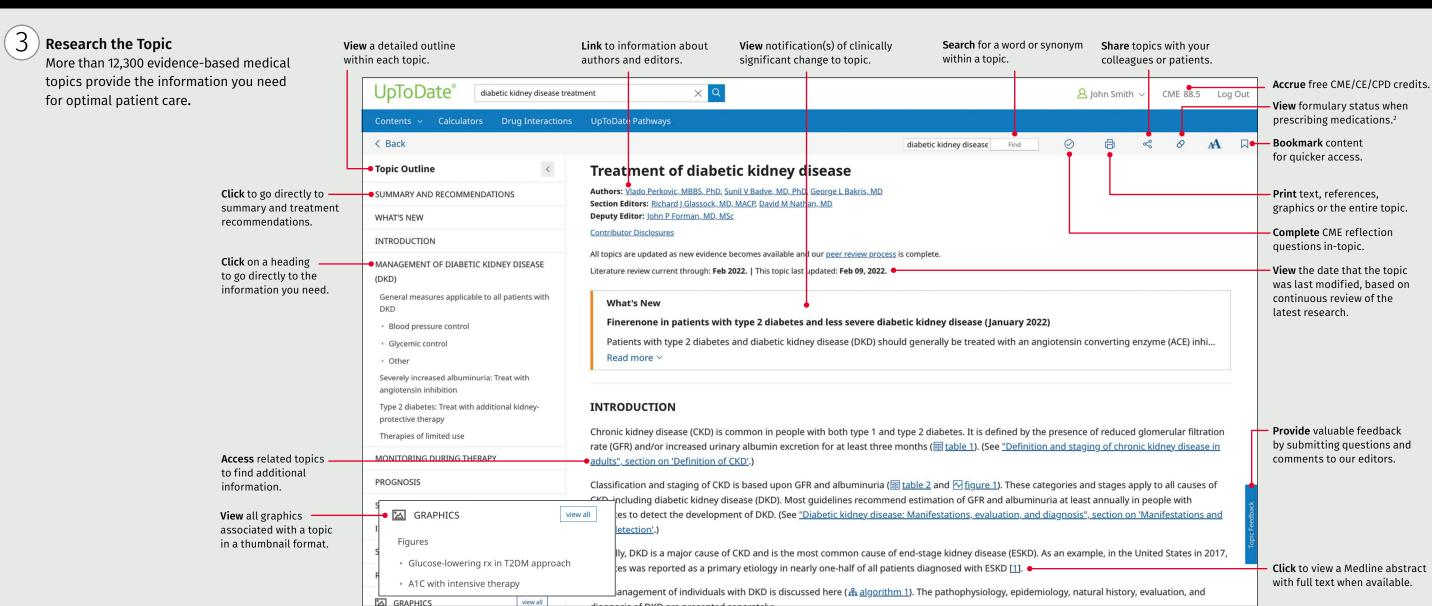


Answer Clinical Questions with UpToDate®









Note: Visual depicts a registered user accessing UpToDate and accruing CME credit

UpToDate is accredited and recognized by colleges, associations, and authorities from around the world, and is a globally accepted information resource and learning tool. To see if you can use UpToDate to fulfill CME requirements in your country, or specialty, please visit www.uptodate.com/cme for the most current list of CME requirements. It is up to each user to determine whether his or her use of UpToDate qualifies for CME in any particular country/specialty.

Lab Interpretation and UpToDate* Pathways are part of UpToDate* Advanced and can be added to UpToDate subscriptions for a fee. They are not available as standalone solutions. Formulink formulary management integration can be added to UpToDate subscriptions for a fee.